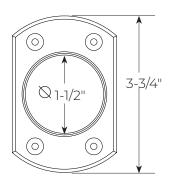


# **DECO ENGINEERED FOOD SHIELDS**

#### ABOVE-COUNTER INSTALLATION FOR DECO ENGINEERED POSTS - NARROW FLANGE

#### 1-1/2" Narrow Flange

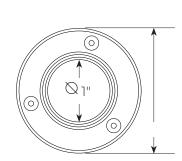




#### ABOVE-COUNTER INSTALLATION FOR DECO ENGINEERED POSTS - ROUND FLANGE

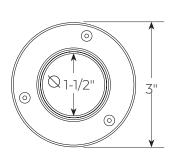
1" Round Flange





Ĩ

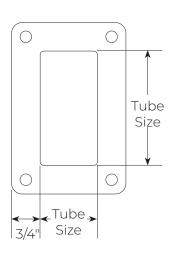
1-1/2" Round Flange



### ABOVE-COUNTER INSTALLATION FOR DECO ENGINEERED POSTS - RECTANGULAR/SQUARE FLANGE

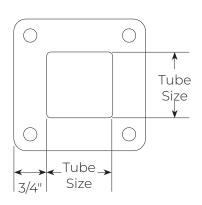
#### **Rectangular Flange**





## **Square Flange**



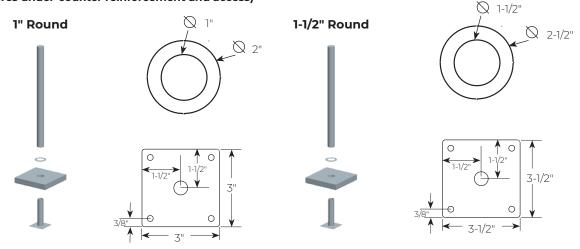




# **DECO ENGINEERED FOOD SHIELDS**

### UNDER-COUNTER INSTALLATION FOR DECO ENGINEERED FOR ROUND POSTS

(requires under-counter reinforcement and access)



#### UNDER-COUNTER INSTALLATION FOR RECTANGLE POSTS

(requires under-counter reinforcement and access)

